Peel Institute on Violence Prevention

Violence Services Annual Census Report

Partner Check Client Volume Trend CY 2011 - 2013



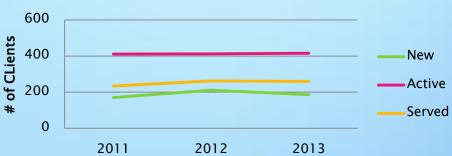
Peel Elder Abuse Client Volume Trend CY 2011 - 2013



Safer Families Client Volume Trend CY 2011 - 2013



VAW Client Volume Trend CY 2011 – 2013

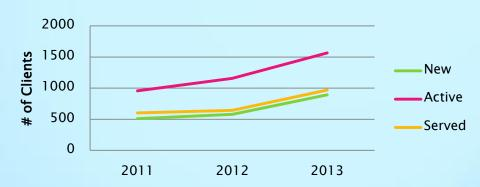


IIS-VAW Client Volume Trend

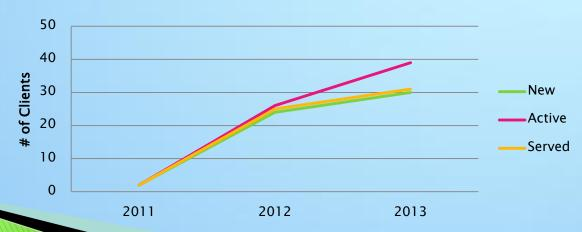
CY 2011 - 2013



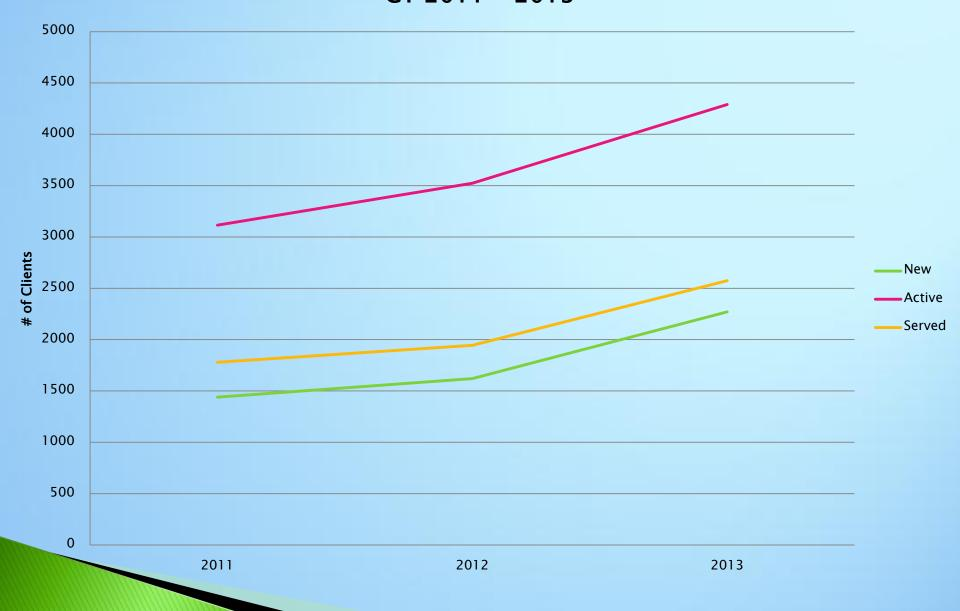
PAR Client Volume Trend CY 2011 - 2013



Men's Program Client Volume Trend CY 2011 - 2013



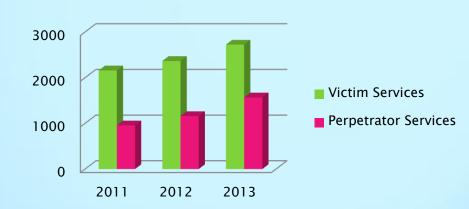
Consolidated Violence Service Client Volume Trend CY 2011 - 2013



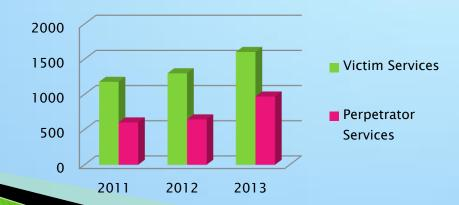
New Client Distribution Trend CY 2011 – 2013



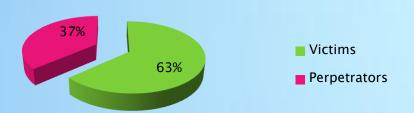
Active Client Distribution Trend CY 2011 - 2013



Served Client Distribution Trend CY 2011-2013



Distribution of Clients by Client-base Category (Active Clients - CY2013)



Distribution of Clients by Client-base Category (New Clients - CY2013)



Distribution of Clients by Client-base Cagetory (Clients Served CY2013)



Distribution of Services by Client-base

